CORRECTION Open Access



Correction: The complete mitochondrial genomes of *Paradiplozoon yarkandense* and *Paradiplozoon homoion* confirm that Diplozoidae evolve at an elevated rate


Cui-Lan Hao, Kadirden Arken, Munira Kadir, Wen-Run Zhang, Meng-Jie Rong, Nian-Wen Wei, Yan-Jun Liu and Cheng Yue^{*}

Correction to: Parasites Vectors 15:149 (2022)

https://doi.org/10.1186/s13071-022-05275-x

Following the original publication of this article [1], the authors flagged the following errors: Fig. 3 had been published upside-down; two newly sequenced species (Paradiplozoon yarkandense and Paradiplozoon

homoion) had been mistakenly omitted from Figs. 4 and 5; and in the section 'Gene overlaps', in the sentence "A relatively large putative overlap between *cytb* and *nad4L* was conserved in both species: *P. yarkandense* = 10 bp, *P. homoion* = 16 bp (Table 1)", *cox1* had been written instead of *cytb*.



shaded yellow. Family-level taxonomic identity is shown to the right. Partial mitogenomes are labelled with the letter P

The original article can be found online at https://doi.org/10.1186/s13071-022-05275-x.

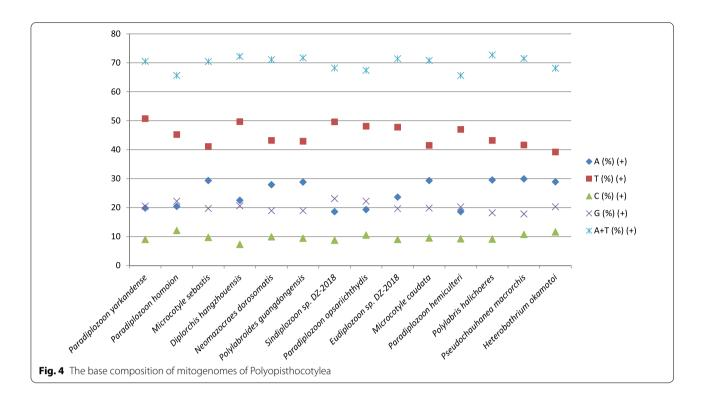
*Correspondence: yuechengxnd@aliyun.com

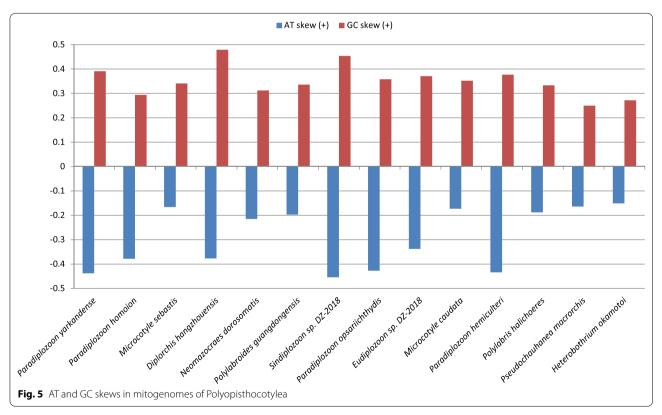
College of Veterinary Medicine, Xinjiang Agricultural University, Urumqi 830052, Xinjiang, China



© The Author(s) 2022. **Open Access** This article is licensed under a Creative Commons Attribution 4.0 International License, which permits use, sharing, adaptation, distribution and reproduction in any medium or format, as long as you give appropriate credit to the original author(s) and the source, provide a link to the Creative Commons licence, and indicate if changes were made. The images or other third party material in this article are included in the article's Creative Commons licence, unless indicated otherwise in a credit line to the material. If material is not included in the article's Creative Commons licence and your intended use is not permitted by statutory regulation or exceeds the permitted use, you will need to obtain permission directly from the copyright holder. To view a copy of this licence, visit http://creativecommons.org/licenses/by/4.0/. The Creative Commons Public Domain Dedication waiver (http://creativecommons.org/licenses/by/4.0/. The Creative Commons Public Domain Dedication in a credit line to the data

Hao et al. Parasites & Vectors (2022) 15:169 Page 2 of 3





Hao et al. Parasites & Vectors (2022) 15:169 Page 3 of 3

The original article has since been corrected and the corrected figures may be found in this erratum for reference.

Published online: 16 May 2022

Reference

 Hao C-L, Arken K, Kadir M, Zhang W-R, Rong M-J, Wei N-W, Liu Y-J, Yue C. The complete mitochondrial genomes of *Paradiplozoon yarkandense* and *Paradiplozoon homoion* confirm that Diplozoidae evolve at an elevated rate. Parasites Vectors. 2022;15:149. https://doi.org/10.1186/ s13071-022-05275-x.

Publisher's Note

Springer Nature remains neutral with regard to jurisdictional claims in published maps and institutional affiliations.

Ready to submit your research? Choose BMC and benefit from:

- fast, convenient online submission
- $\bullet\,$ thorough peer review by experienced researchers in your field
- rapid publication on acceptance
- support for research data, including large and complex data types
- gold Open Access which fosters wider collaboration and increased citations
- maximum visibility for your research: over 100M website views per year

At BMC, research is always in progress.

Learn more biomedcentral.com/submissions

